

HELI-FLO TF088



Technical DATA Sheet

The **Heli-Flo** pump range has been specifically designed and engineered to work in the highly abrasive and corrosive applications associated with high pressure mine dewatering.

Specific emphasis has been placed on using correct materials of construction and coating to ensure we have achieved the lowest possible operating costs. Used extensively by major mining companies and dewatering contractors, they continue to out-perform others every time.

Join the ever-growing list of mining companies finding the Heli-Flo pump "the best pumps we have on site".

FREECALL: 1800 813 677

www.truflopumps.com.au



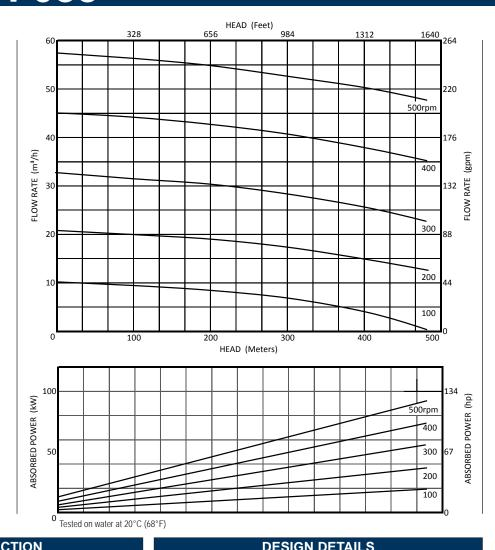
HELI-FLO TF088

FEATURES

- ► Highest efficiencies
- Abrasive handling
- Optimum reliability
- Variable speeds available
- ► Simple maintenance
- Easy installation
- Energy efficient
- Easy servicing
- Robust construction
- ▶ Ideal for slurry pumping

APPLICATIONS

- ► Highlift underground mine dewatering
- ➤ Decline development pumping
- ► Mobile contractor pumps
- Permanent dewatering pumping stations
- ► Mineral processing

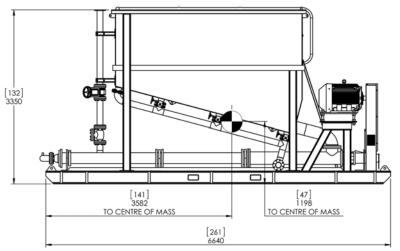


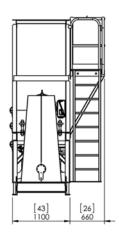
PUMP CONSTRUCTION		
Inlet Casing:	Cast Iron	
Rotor:	Stainless Steel, Hard Chrome Plated	
Stator:	Natural Rubber	
Flexishaft:	420 Stainless Steel Epoxy Coated	
Skid Frame:	Galvanised Structural Mild Steel	

	MOTOR DETAILS
Model:	Premium Efficiency Mining Motor
Motor Size:	90kW (120hp)
Motor Speed:	990rpm (6 Pole)
Motor Voltage:	1000V

DESIGN DETAILS		
Maximum Operating Speed:	400 rpm	
Head:	480m (48 Bar)	
Maximum Flow:	14L/sec (222gpm)	
Inlet Diameter:	200mm (8")	
Outlet Diameter:	200mm (8")	
Minimum Starting Torque:	820N.m	
Hopper Tank:	6500L (1717 US gal)	
Base Footprint:	6640 x 1100mm (261 x 43")	
Dry Weight:	5000kg (11000lb)	
	•	

 ${\it Other voltage options available on request.}$





Technical details subject to change without notice.

Various engine and pump material construction options available on request.